

The images are merely illustrative, some technical features and accessories may be changed without notice.





























Product Description

The PK LED by Teslights is the expert superior choice when retrofitting parking lot lights, HID's, and recessed lighting under eaves and soffits. Developed to economically replace metal halide and sodium vapor lamps in High Bay retrofits and building recommissioning initiatives, the PK LED by Teslights brilliantly illuminates sidewalks and security areas.

Providing high-quality industrial-strength illumination around the clock, full-spectrum active performance of the Teslights PK LED is factory guaranteed for five years.





Key Features

- Ideal replacement for Downlights, Parking lot lights and HID
- Eligible for PG&E Deemed Rebate Program (California)
- Easy to install, either horizontal or vertical
- High quality Meanwell driver
- 5 year factory warranty



Product Specifications

MP 60-480W

LED package: SMD 3030 **Power consumption:** 60 - 480W ±5% Input voltage:

100~277V AC 50/60Hz

Efficacy: Up to 100 lm/W

THD: < 20% P.F.: > 0.95 CRI: > 80 0-10V **Dimming:**

Material: 6030 aluminum alloy

IP Rating: IP40 Beam angle: 120° -20 to +45 °C **Operating temperature:**

MP 35-45W

LED package: SMD 3030 **Power consumption:** 35 - 45W ±5%

Input voltage: 90~305V AC 50/60Hz

Efficacy: Up to 80 lm/W

THD: < 20% P.F.: > 0.92 CRI: > 80 0-10V Dimming:

Material: 6030 aluminum alloy

IP Rating: IP40 Beam angle: 120°

-40 to +55 °C **Operating temperature:**





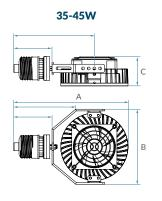
Ordering Guide

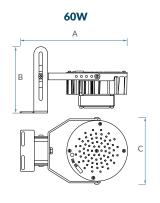
example: MPP100M100C50

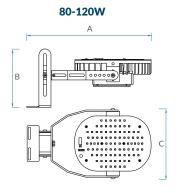
Туре	ype Dim or non-dim		Watts		Power/Driver						ССТ	
MP	Р		100		М		100					
MP	S P	Standard Premium	35	35 W	М	Internal 90-305V	80	80 lm/W	С	Clear	30 41	3000 K 4100 K
			45	45 W	-	50/60Hz					55 60	5500 K 6000 K
			60	60 W		Internal 200-277V 50/60Hz	100	100 lm/W		40 45 50	4000 K 4500 K 5000 K	
			80	80W		Internal					57	5700 K
			100	100 W		100-277V 50/60Hz						
			120	120 W								
			150	150 W								
			200	200 W								
			240	240 W								
			300	300 W								
			300	300W		Internal 200-480VAC 50/60Hz						
			400	400 W		Internal 100-277V 50/60Hz						
			480	480 W								

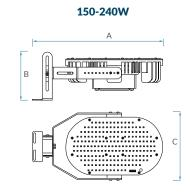


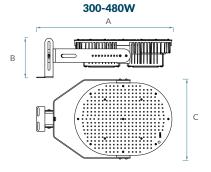
Product Measurement











Model	Measures (AxBxCxD)					
MP-35W-45W	202.2 x 133 x 41.5 mm					
MP-60W	180~210 x 130 x 132 mm					
MP-80W-100W-120W	235~285 x 130~150 x 160 mm					
MP-150W-200W-240W	325~355 x 130~160 x 182 mm					
MP-300W-400W-480W	380~445 x 130~160 x 260 mm					



World Headquarters

3345 Industrial Dr. Building #16 Santa Rosa, CA 95403, USA +1844 TESLITE

www.teslights.com - info@teslights.com